



# The Gateway to Stronger Security

Your **facility** should be a safe place for your employees and visitors – and Threshold products help you fulfill that promise. These badges, software and books simplify visitor management and support your security protocols.

With these tools, you will ensure that the only people who cross your threshold are those who belong there.





eVISITOR SOFTWARE	4-5
EXPIRING VISITOR BADGES ON ROLLS	6–12
EXPIRING VISITOR BADGE SIGN-IN BOOKS	13–22
VISITOR BADGE SIGN-IN BOOKS	23–29
BADGE TAGS, ACCESSORIES	30–31
STUDENT, PATIENT, AND VISITOR SIGN-IN/SIGN-OUT	32–34

## Exclusive software and innovative equi

## Visitor Software

- Simple and easy-to-use
- Reasonably priced
- Flexible options, so you buy only what you will use
- Reliable, cloud-based data access
- Convenient reporting

Use on your **Desktop** or as a **Kiosk** 





All solutions come with Expiring Visitor Badges that **change color overnight** to prevent reuse.





Available for printing on direct thermal printers (in black and white) and for printing on inkjet printers (in full color).

## pment for secure visitor management

## Do you want Desktop or Kiosk?

	DESKTOP Packages	KIOSK Models				
Sign in visitors	Completely administered by <b>Staff</b>	Visitor signs in; Staff issues badge				
Print <b>Badge</b> in black and white on direct thermal printer	Yes	Yes				
Print <b>Badge</b> in full color on inkjet printer	Yes	Yes				
<b>Expiring</b> visitor badges that change color overnight to prevent reuse	Yes (included with first order and available for reorder)	Yes (included with first order and available for reorder)				
Software keeps a <b>Log</b> of visitors	Yes	Yes				
Software issues <b>Reports</b> on visitors	Yes	Yes				
Driver's license reader	Included	Included				
Capture <b>Photo</b> from driver's license	Optional	Yes				
Camera to take photo of visitor	Included in package shown	Included with recommended tablet				
Auto-Crop <sup>™</sup> feature that enhances and places visitor's <b>Photo</b> on badge	Yes	Yes				
Computer/Tablet	Not included; requires Microsoft Windows	Not included; Microsoft Surface Pro tablet recommended				

# **ELECTRONIC SOLUTIONS:**



# Use your visitor software to print

## **SELF-EXPIRING** badges

(available on rolls for DIRECT THERMAL and INKJET printers)







Activate!

Identify! (Can't be reused!)

## **GUIDE TO STYLES**IN THIS SECTION:

## DIRECT THERMAL TAB-Expiring

One-piece design ensures color-changing activation.



facing page

## DIRECT THERMAL FULL-Expiring

Entire badge changes color for maximum visibility.



page 8

#### Also on rolls for **DIRECT THERMAL** printers:

#### **NON-Expiring** badges

Our most economical solution. Two sizes:

4" v 2"

Print!

(exact dimensions = 3.9375"  $\times$  2.3125"; 3.1" dia. roll, 1" core)

Product #VDTN4 I,000 badges

3" x 2"

 $(exact dimensions = 2.8125" \times 1.9375"; 2.6" dia. roll. 1" core)$ 

Product #VDTN3

1,000 badges

#### NON-Expiring badges with **NO** adhesive

Carried by visitors or worn with a clip (sold separately on page 31). Can't be stuck to surfaces when discarded. For DYMO® printers only.

**4-I/8" x 2-I/4"** (3.44" dia. roll, I" core) **Product #VDTNAD4 I,000 badges** 



Both kinds of badges sold in packages of 1,000 (4 rolls of 250 badges each)

## DIRECT THERMAL DOT-Expiring

Economical colorchanging badges a great value.



page 9

## DIRECT THERMAL CUSTOM

Pre-Printed badges that add a little color.



page 12

#### INKJET TAB- and FULL-Expiring

Print your badges in color yourself.





page 12

## One-piece design simplifies activation.



# TAB-EXPIRING badges for DIRECT THERMAL printers



(like Dymo® and Zebra®)



#### 3" x 2" badges

(PRODUCT # VDTT3)

Exact dimensions =  $2.8125" \times 1.9375"$ ; 2.9" dia. roll, 1" core (not including the tab – shown actual size)

#### 1.000

badges per package (4 rolls of 250 badges)

#### 4" x 2" badges

(PRODUCT # VDTT4)

Exact dimensions =  $4" \times 2.3125"$ ; 3.3" dia. roll, 1" core (not including the tab – shown actual size)

#### **EXCLUSIVE**

One-piece design ensures activation.





## Entire badge changes color for maximum visibility.



# FULL-EXPIRING badges for DIRECT THERMAL printers

VALID today

VOID VOID

VOID VOID

VOID tomorrow

(like Dymo® and Zebra®)



#### 3" x 2" badges

(PRODUCT # VDTF3)

Exact dimensions = 2.8125" x 1.9375"; 2.75" dia. roll, 1" core (shown actual size) **1,000** badges per package (4 rolls of 250 badges).

Price includes Back Pieces, see below.

#### **TWO-PIECE ACTIVATION**

**To activate** the color-changing process, remove the white FRONT PIECE from your printer and attach it to the red BACK PIECE.





#### 4" x 2" badge

(PRODUCT # VDTF4)

Exact dimensions = 3.9375"  $\times 2.3125$ "; 3" dia. roll, 1" core (shown actual size)

#### Choose SELF-ADHESIVE or CLIP-ON

Visitors can
STICK OR CLIP their
badges to their clothing,
depending on which
BACK PIECE you choose.



**SELF-ADHESIVE** back piece



**CLIP-ON** back piece (actual sizes:  $3" \times 3"$  and  $4.125" \times 3.375"$ ).

- Choose red with "VISITOR," solid **RED**, solid **GREEN**, or plain **WHITE** with VOID pattern.
- Plastic Clip sold separately. See page 31.

## Economical color-changing badges a great value.



# **DOT-EXPIRING** badges for **DIRECT THERMAL** printers



(like Dymo® and Zebra®)



- 4" x 2" badge (exact dimensions = 3.9375" x 2.3125")
- 1,000 badges per package (4 rolls of 250 badges each; includes front piece dots)
- Specify PRODUCT #VDTD



## Already have printer labels? Make them change color with EXPIRING DOT SETS

- · Apply front piece to back piece to activate
- 7/8" diameter
- Specify PRODUCT #VDOT-RL

Two rolls of 500 sets each





## Increase security for your Access Control Cards

Personalize and track your cards with:

- eVisitor Software (pp. 4-5)
- 2" TAB-Expiring Labels (pictured) that change color to show your access control cards have expired
  - Label Size:  $2" \times 1"$ , plus attached tab that folds under to activate expiration
  - Specify PRODUCT #VTAB2

Two rolls of 500 labels each; software costs extra



Print out and apply 2" x 1" label to your access control card.

Badges for your Zebra® printer!

The badges on this page come 500 to a roll and fit Zebra's desktop printers and compact desktop printers. These are compatible with most of our badges for DYMO printers, which come 250 to a roll.





## One-piece TAB-Expiring badge for easy one-step activation

4" x 2" badge

Exact dimensions =  $4" \times 2.125"$  (tab not included), 4.4" dia. roll, 1" core

1,000 per pack

(2 rolls of 500 badges each)

Product #VZBT4



#### Also available without expiring technology.

4" x 2" badge

Exact dimensions = 3.9375" x 2.125", 4.25" dia. roll, 1" core

1,000 per pack (2 rolls of 500 badges each)

Product #VZBN4

Rolls of badges for testing are available on request.

## Badges for your Brother® printer!

## Two-piece FULL-Expiring badge for maximum visibility

4" x 2.5" badge

Exact dimensions = 3.9375" x 2.4375", 3" dia. roll, 1" core

1,000 per pack

(4 rolls of 250 badges each, plus one reusable roll cartridge)

Product #VBRF4

#### STICK IT or CLIP IT!





Includes badges and back pieces. To activate, simply apply the badge to the back piece and wear. Choose **SELF-ADHESIVE** back pieces (far left) or one of four **CLIP-ON** back pieces (near left and below – RED with "Visitor," solid RED, solid GREEN, or plain WHITE). Plastic Clips are sold separately on page 31.









## One-piece TAB-Expiring badge

for easy one-step activation


3.25" x 2.5" badge

Exact dimensions = 3.1875"  $\times 2.4375$ " (tab not included), 3" dia. roll, 1" core

1,000 per pack

(4 rolls of 250 badges each, plus one reusable roll cartridge)

Product #VBRT3





ABC Business, Inc.

Visiting: 2nd floor

Exp: 11/21/2019 3:54 PM

NPC100557

#### Standard (NON-Expiring) badges also available.

4" x 2.5" badge

Exact dimensions = 3.9375" x 2.4375", 3" dia. roll, 1" core

1,000 per pack (4 rolls of 250 badges each, plus one reusable roll cartridge)

Product #VBRN4

Badges all shown actual size, and are compatible with most Brother QL-series printers.

#### Do you want your computer-issued badges printed in GOLOR?

# Custom, PRE-PRINTED badges (with your logo) for your DIRECT THERMAL printer

- Available for TAB-, FULL-, DOT-, and Non-Expiring badges (adhesive only).
- Minimum purchase of 30,000 badges is required.
- Other restrictions may apply.
- Contact us for details and a quote.





# Stock, BLANK badges that you print in color on your INKJET printer

- Available in packages of 1,000 (4 rolls of 250 badges each).
- Self-expiring badges are easy to activate.

#### One-piece TAB-Expiring badge –

attached tab folds behind the label

#### 4" x 2"

Exact dimensions =  $4" \times 2.3125"$ ;

4" dia. roll, 2" core

Product #VIJT4-4RL I,000 badges (shown)

#### 3" x 2"

Exact dimensions = 2.8125" x 1.9375"; 3.6" dia. roll, 2" core

Product #VIJT3-4RL 1,000 badges



#### Two-piece FULL-Expiring badge -

front piece applies to the back piece (worn with your choice of adhesive or clip-on back piece, included – see how they work on page 8)

#### 4" x 2"

Exact dimensions = 3.9375" × 2.3125";

3.5" dia. roll, 2" core

Product #VIJF4-4RL I,000 badges

#### 3" x 2"

Exact dimensions = 2.8125" x 1.9375"; 3.38" dia. roll, 2" core

Product #VIJF3-4RL I,000 badges

(shown)





#### Badges change color overnight to prevent reuse.

MANUAL SOLUTIONS

# Visitor Badge Sign-In Book with TAB-EXPIRING badges





## GUIDE TO STYLES IN THIS SECTION:

## TAB-Expiring SMALL

One-piece design ensures color-changing activation.



pages 14-15

## TAB-Expiring SIGN-OUT

Easily tracks "sign-out" time.



pages 16-17

## FULL-Expiring SMALL

Entire badge changes color for maximum visibility.

Your Logo Here	VISITOR Date:
Name:	•
Destination:	
Time In:	

pages 18-19

## FULL-Expiring SIGN-OUT

Easily tracks "sign-out" time.

YOUR LOGO HERE	VISITOR Date:
Name:	
Destination:	
Visitor Initials:   Time I	1: LTime Out:
Times minute.	i. Timo Gai.

pages 20-21

## DOT-Expiring SMALL

Economical colorchanging badges a great value.



page 22

#### VISITOR AGREEMENT

Limits liability and protects confidentiality. See how.



pages 16 and 20









## One-piece design

#### TAB-EXPIRING

Visitor Badge Sign-In Book



Follow the steps below or **DESIGN YOUR OWN BADGE!** 

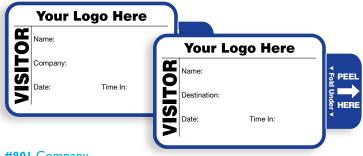
(as if it were blank)



## **CUSTOM**

#### badges on this page printed TO ORDER

- I. Pick a **style number** from this page.
- 2. Pick a **border** or **background** color (included).
- 3. Decide on your imprint (name or logo). BLACK imprint included. COLOR imprint available.
- 4. What **kind** of badge? (Choose "VISITOR," "VENDOR," "CONTRACTOR," or anything you want.)



#801 Company

visitors write where they're FROM

#802 Destination

visitors write where they're GOING



visitors write where they're FROM

#804 Destination visitors write where they're GOING



visitors write where they're FROM

#808 Destination

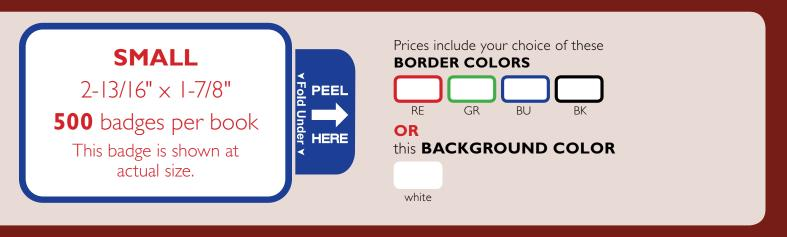
visitors write where they're GOING



#819-TEM Temporary

shows Temporary employee's assignment

## simplifies activation.

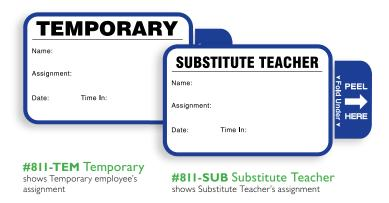


## STOCK

#### badges on this page printed AS SHOWN

- I. Pick a **style number** from this page.
- 2. Pick a **border** or **background** color (included).







One-piece activation starts the expiration process.



## Sign-out option records

#### TAB-EXPIRING

Visitor Badge Sign-In Book

Follow the steps below or **DESIGN YOUR OWN BADGE!** (as if it were blank)





## **CUSTOM**

#### badges on this page printed TO ORDER

- I. Pick a **style number** from this page.
- 2. Pick a **border** or **background** color (included).
- 3. Decide on your **imprint** (name or logo). **BLACK** imprint included. **COLOR** imprint available.
- 4. What kind of badge? (Choose "VISITOR," "VENDOR," "CONTRACTOR," or anything you want.)

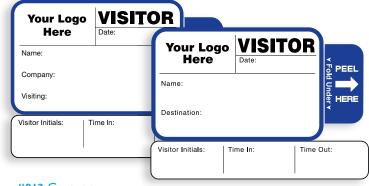


#809 Company

visitors write where they're FROM

#810 Destination

visitors write where they're GOING



#813 Company visitors write where they're FROM

#814 Destination visitors write where they're GOING



#820 Company

visitors write where they're FROM

◀ Visitor Agreement Option requires visitor to sign a waiver of liability and confidentiality agreement. The stub remains after the badge is removed. Can be custom-printed with your terms.

Want a Sign-Out and Visitor Agreement book all in one? See page 34.

## when they leave.



 $2-13/16" \times 1-7/8"$  (plus 3/4" sign-out stub)

400 badges per book

This badge is shown at actual size.



#### BORDER COLORS

RE GR BU BK

Prices include your choice of these

OR

this **BACKGROUND COLOR** 



#### **EXCLUSIVE:**

Badge comes with a **leave-behind** stub that provides visitors a place to sign out before they leave.

## STOCK

#### badges on this page printed AS SHOWN

- I. Pick a **style number** from this page.
- 2. Pick a border or background color (included).



visitors write where they're FROM

**#816** Destination visitors write where they're GOING





"All employees can tell quickly when someone is wearing an expired badge, which really improves security."

- Hospital Security Officer in Tennessee



## Entire badge changes color

#### **FULL-EXPIRING**

Visitor Badge Sign-In Book

Follow the steps below or

#### **DESIGN YOUR OWN BADGE!**

(as if it were blank)



## **CUSTOM**

#### badges on this page printed TO ORDER

- I. Pick a **style number** from this page.
- 2. Decide on your **imprint** (name or logo). **BLACK** imprint included. **COLOR** imprint available.
- 3. What kind of badge? (Choose "VISITOR," "VENDOR," "CONTRACTOR," or anything you want.)
- 4. Choose an adhesive or clip-on **back piece**, included, from facing page.



#803F Company

visitors write where they're FROM

Your Logo Here VISITOR

Name:

Destination:

Date: Time In:



Your Logo

Here

Name:

VISITOR






**Your Logo Here** 

**#801F** Company visitors write where they're FROM

**#802F** Destination visitors write where they're GOING



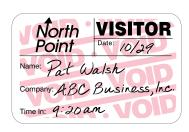




**#819F-TEM Temporary** shows Temporary employee's assignment

Expired image covers the entire badge.

See how it works on facing page.



## for maximum visibility.

#### **SMALL**

 $2-13/16" \times 1-7/8"$ **500** badges per book This badge is shown at actual size.

Price includes Back Pieces, see below.

Badges available **BORDERLESS** with a WHITE BACKGROUND only.

white

## STOCK

#### badges on this page printed AS SHOWN

- I. Pick a **style number** from this page.
- 2. Choose an adhesive or clip-on **back piece**, included, from below.

#### VISITOR Company: Date: Time In:


#805F Company visitors write where they're FROM



#806F Destination visitors write where they're GOING



#811F-TEM Temporary shows Temporary employee's assignment



#811F-SUB Substitute Teacher shows Substitute Teacher's assignment

### STICK IT OR CLIP IT! YOUR CHOICE OF BACK PIECE:



#### SELF-ADHESIVE

(fabric-friendly adhesive touches clothing) How to activate expiration:

White front piece goes on red adhesive back piece.



#### CLIP-ON

(adhesive does NOT touch clothing) How to activate expiration:

White front piece goes on clip-on back piece.

See back piece options on page 21.



## Sign-out option records

#### **FULL-EXPIRING**

Visitor Badge Sign-In Book

Follow the steps below or

**DESIGN YOUR OWN BADGE!** 

(as if it were blank)



## **CUSTOM**

#### badges on this page printed TO ORDER

- I. Pick a **style number** from this page.
- 2. Decide on your **imprint** (name or logo). **BLACK** imprint included. **COLOR** imprint available.
- 3. What kind of badge? (Choose "VISITOR," "VENDOR," "CONTRACTOR," or anything you want.)
- 4. Choose an adhesive or clip-on back piece, included, from below right.



#809F Company

visitors write where they're FROM



**#810F** Destination

visitors write where they're GOING



**#813F** Company visitors write where they're FROM

YOUI LOGO H		Date:	SITO	R
Name:				_
Destination:				
\	1 1		1= 0:	$\prec$
Visitor Initials:	Time In	:	Time Out:	

#814F Destination

visitors write where they're GOING



#820F Company

visitors write where they're FROM

#### Visitor Agreement Option

requires visitor to sign a waiver of liability and confidentiality agreement. The stub remains after the badge is removed. Can be custom printed with your terms.

Want a Sign-Out and Visitor Agreement book all in one? See page 34.

#### STICK IT OR CLIP IT!

#### **SELF-ADHESIVE**

VISITOR BADGE

(fabric-friendly adhesive touches clothing)

How to activate expiration:

White front piece goes on red adhesive back piece.



Badge comes with a **VOID** patterned background which appears when badge expires.



## when they leave.

#### **SIGN-OUT**

 $2-13/16" \times 1-7/8"$  (plus 3/4" sign-out stub)

**400** badges per book This badge is shown at actual size.

Price includes Back Pieces, see below.

#### see below.

#### **EXCLUSIVE:**

Badge comes with a **leave-behind** stub that provides visitors a place to sign out before they leave.

Badges available **BORDERLESS** with a **WHITE BACKGROUND** only.

white

## STOCK

#### badges on this page printed AS SHOWN

- I. Pick a **style number** from this page.
- 2. Choose an adhesive or clip-on **back piece**, included, from below.

VISITOR Date:	_ )
Name:	
Company:	
Visiting:	
Visitor Initials:   Time In:   Time Out:	

**#815F** Company visitors write where they're FROM



**#816F** Destination visitors write where they're GOING



#### YOUR CHOICE OF BACK PIECE:



#### **CLIP-ON**

#### VISITOR BADGE

(adhesive does NOT touch clothing)

#### How to activate expiration:

White front piece goes on clip-on back piece. Actual size of back piece: 3" x 3".

Choose your Clip-on Back Piece: red with "visitor," solid red, solid green, or plain white — all with **VOID LINES**.







For wearing Back Pieces, see Plastic Clip on page 31.

## Economical color-changing badges a great value.



 $2-13/16" \times 1-7/8"$ 

#### 500 badges per book

(available in white only, with no border)

This badge is shown at actual size.

Price includes Front Piece Dots, see below.

## **CUSTOM**

#### badges below printed TO ORDER

- I. Pick a **style number** from below.
- 2. Decide on your **imprint** (name or logo). **BLACK** imprint included. **COLOR** imprint available.
- What **kind** of badge? (Choose "VISITOR," "VENDOR," "CONTRACTOR," or anything you want.)





**#807D** Company visitors write where they're FROM

**#808D Destination** visitors write where they're GOING

## STOCK

#### badges below printed AS SHOWN

I. Pick a **style number** from below





**#805D** Company visitors write where they're FROM

**#806D** Destination visitors write where they're GOING

To activate the color-changing process, place the 7/8" diameter Front Piece Dot over the pre-printed expiration image, which remains hidden until the badge **EXPIRES OVERNIGHT**.





## Sign in and badge visitors in ONE STEP

MANUAL SOLUTIONS

## **VISITOR BADGE** SIGN-IN BOOK





Visitors sign in on self-adhesive badge





"The carbon copy is incredible. It helps us keep track

Duplicate record created automatically

Sealed right edge keeps visits private

of who is in the building, when, and why." - Trish Wilson, Office Manager



#### **GUIDE TO STYLES** IN THIS SECTION:

#### **SMALL**

Identify and track visitors in one quick step.



pages 24-25

#### SIGN-OUT

Easily tracks "sign-out" time.

YOUR LOGO HERE	VISITOR Date:
Name: Destination:	
Visitor Initials: Time In:	: Time Out:

pages 26-27

#### SIDE SIGN-OUT

25% more badges than regular Sign-Out.



page 28

#### **LARGE**

Lots of room to write details of visit; high visibility when worn.



page 29

#### VISITOR **AGREEMENT**

Limits liability and protects confidentiality. See how.



page 26 & 34









## Sign in and badge

Visitor Badge Sign-In Book with

**SMALL** badges

Follow the steps below or **DESIGN YOUR OWN BADGE!** (as if it were blank)

## **CUSTOM**

#### badges on this page printed TO ORDER

- I. Pick a **style number** from this page.
- 2. Pick a border or background color (included).
- 3. Decide on your **imprint** (name or logo). **BLACK** imprint included. **COLOR** imprint available.
- 4. What kind of badge? (Choose "VISITOR," "VENDOR," "CONTRACTOR," or anything you want.)



visitors write where they're GOING




#743 Company visitors write where they're FROM

**#750** Destination visitors write where they're GOING



Alternative **CUSTOM** applications:



**#746-SUB** Substitute Teacher #714-STU Student ID

## visitors in ONE STEP.

# SMALL 3-1/2" × 1-3/4" 500 badges per book This badge is shown at actual size.



## STOCK

#### badges on this page printed AS SHOWN

- I. Pick a **style number** from this page.
- 2. Pick a **border** or **background** color (included).

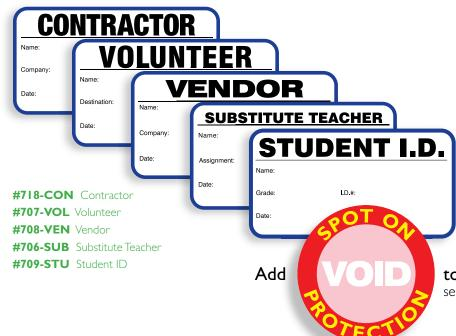






**#701 Destination** visitors write where they're GOING

Alternative **STOCK** applications:





"We are able to keep a detailed record of visitors in the building and they are easily spotted when touring."

- Emily Howell, Memphis, TN

to your badges – see p. 9









## Sign-out option

Visitor Badge Sign-In Book with

**SIGN-OUT** badges

Follow the steps below or **DESIGN YOUR OWN BADGE!** 

(as if it were blank)



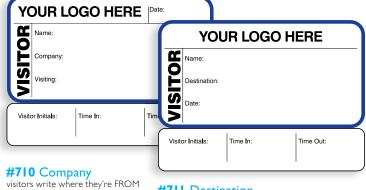
## **CUSTOM**

#### badges on this page printed TO ORDER


- I. Pick a **style number** from this page.
- 2. Pick a **border** or **background** color (included).
- 3. Decide on your imprint (name or logo). BLACK imprint included. COLOR imprint available.
- 4. What kind of badge? (Choose "VISITOR," "VENDOR," "CONTRACTOR," or anything you want.)



visitors write where they're GOING



#711 Destination visitors write where they're GOING



#### #773 Field Trip

Exclusive feature protects student identity – top is worn by student, stub remains in book.



#782 Company

(visitors write where they're FROM)

**◆ Visitor Agreement Option** requires visitor to sign a waiver of liability and confidentiality agreement. The stub remains after the badge is removed. Can be custom-printed with your terms.

Want a Sign-Out and Visitor Agreement book all in one? See page 34.

## records when they leave.

#### **SIGN-OUT**

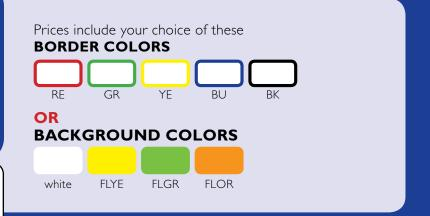
 $3-1/2" \times 1-3/4"$  (plus 3/4" sign-out stub)

400 badges per book

This badge is shown at actual size.

#### **EXCLUSIVE:**

Badge comes with a **leave-behind** stub that provides visitors a place to sign out before they leave.



## STOCK

#### badges on this page printed AS SHOWN

- I. Pick a **style number** from this page.
- 2. Pick a border or background color (included).



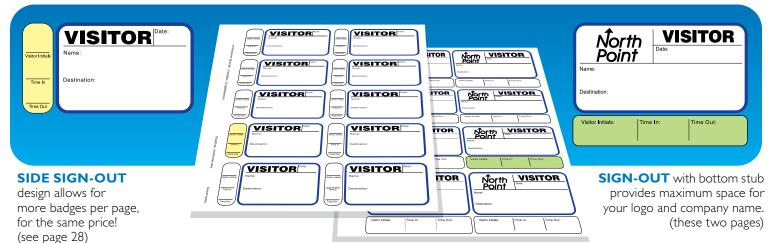
**#704** Company visitors write where they're FROM



**#702** Destination visitors write where they're GOING



## TWO **EXCLUSIVE** SIGN-OUT STYLES!



## Capture **time out** more affordably.




Visitor Badge Sign-In Book with

#### **SIDE SIGN-OUT** badges

Prices include your choice of these **BORDER CÓLORS** 



OR BACKGROUND COLORS



#### **EXCLUSIVE:**

Stub stays behind for visitors to sign out before they leave.

#### **SIDE SIGN-OUT**

 $2-13/16" \times 1-3/4"$ (plus 3/4" sign-out stub)

**500** badges per book

This badge is shown at actual size.

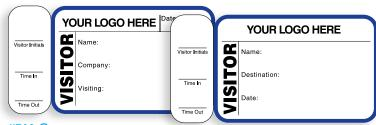
Follow the steps below or **DESIGNYOUR OWN BADGE!** (as if it were blank)



## **CUSTOM**

#### badges at right printed TO ORDER

- I. Pick a style number from right.
- 2. Pick a **border** or **background** color (included).
- 3. Decide on your **imprint** (name or logo). **BLACK** imprint included. **COLOR** imprint available.
- 4. What kind of badge? (Choose "VISITOR," "VENDOR," "CONTRACTOR," or anything you want.)



#760 Company

visitors write where they're FROM

**#761** Destination visitors write where they're GOING



#762 Company

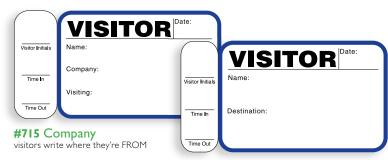
visitors write where they're FROM

#763 Destination visitors write where they're GOING

## STOCK

#### badges at right printed AS SHOWN

- I. Pick a style number from right.
- 2. Pick a border or background color (included).



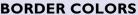
to your badges see p. 9



## Our **biggest** size offered!

## Visitor Badge Sign-In Book with LARGE badges

Prices include your choice of these





#### **OR BACKGROUND COLORS**



Follow the steps below or

#### **DESIGN YOUR OWN BADGE!**

(as if it were blank)



## **CUSTOM**

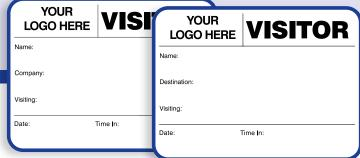
#### badges at right printed TO ORDER

- I. Pick a style number from right.
- 2. Pick a **border** or **background** color (included).
- 3. Decide on your **imprint** (name or logo). **BLACK** imprint included. **COLOR** imprint available.
- 4. What **kind** of badge? (Choose "VISITOR," "VENDOR," "CONTRACTOR," or anything you want.)

#### LARGE

3-1/2" × 2-1/2" **400** badges per book

This badge is shown at actual size.

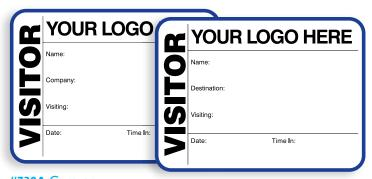


#735A Company

visitors write where they're FROM

**#752A** Destination

visitors write where they're GOING



#739A Company

visitors write where they're FROM

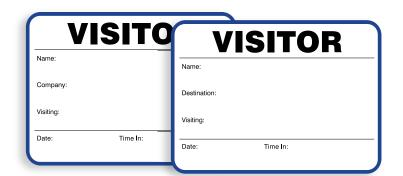
#791A Destination

visitors write where they're GOING

## STOCK

#### badges at right printed AS SHOWN

- I. Pick a style number from right.
- 2. Pick a border or background color (included).



## Attractive options for wearing adhesive

## **CUSTOM** Badge Tags

- Make plain visitor labels stand out with your logo and vibrant colors.
- Room on back for policies, procedures, and other information.

#### **MOST POPULAR!**

#### **REUSABLE Badge Tags**

Can be used over and over laminated on both sides for durability. All labels remove easily from Temp-Stick™ coating.

Size:  $4-1/2" \times 3-1/4"$ Product #VCRBTI



#### **NEW! DISPOSABLE Badge Tags**

Same size and custom printing as REUSABLE Badge Tags above, except these are printed on card stock without the lamination, at three-fifths the price!

Size:  $4-1/2" \times 3-1/4"$ Product #VCDBTI

\* Long-run printing available for DISPOSABLE Badge Tags

Size:  $4-1/8" \times 3-3/8"$ 

Product #VDBT

Call for a quote – minimum order of 10,000 tags (design restrictions apply)

Earth-friendly reusable Badge Tags are made with recycled material and accept labels up to 4" long.

Items are not shown at actual size.



Place Badge Here

## **STOCK** Reusable Badge Tags

 Can be used over and over – all labels remove easily from Temp-Stick™ coating.

#### **NEW!**

#### **PRE-PRINTED Badge Tags**


Make plain visitor labels stand out affordably. Laminated on both sides for durability.

Size: 4-1/2" × 3-1/4" **Product #VRBT-50** 

## **BLANK Badge Tags**

Plain white tags are laminated on the front only for affordable reusability.

Size: 4-1/8" × 3-3/8" **Product #VRBT** 



#### **PLASTIC CLIP**

One-piece clip attaches to clothing without harming the garment.

Product #VPCI-200



#### SIGN-IN BOOK VINYL CASE

The Visitor Badge Sign-In Book fits easily between these padded navy blue covers.

Product #VCASE



#### Style #01-WH (white, no title)

## Place Badge How VENDOR

Style #03-REVE (red, VENDOR)

Place Badge Here

Style #04-BUVI (blue, VISITOR)

VISITOR

Place Barra VOLUNTEER

Style #05-GRVO (green, VOLUNTEER)

Place Badge Here

Style #06-ORCO (orange, CONTRACTOR)

CONTRACTOR

das I

Please return this badge at the end of your visit.

Thank you!

The back of each badge is the same color as the front.

## Track late arrivals and early dismissals.



Multi-Form Books of Tardy Slips and Early Dismissal Slips



2-part slips measure 3-3/4"  $\times$  2-3/4"

**400** slips per wirebound book (8 slips per page, 50 pages per book)

Books measure 8-1/2" x 11"

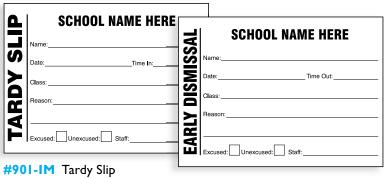
This slip is shown at actual size.

Two-part carbonless forms perform two jobs in one step – the white first part is perforated, so a slip can be torn out to admit or dismiss students, while the yellow second part provides an automatic duplicate record.

## **CUSTOM**

slips printed TO ORDER Minimum order: 5 books

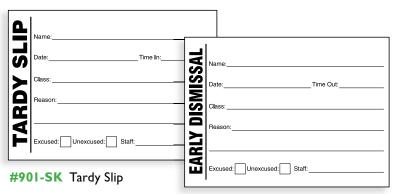
Add your school name or have it custom-printed any way you want!




#902-IM Early Dismissal

## **STOCK**

slips printed AS SHOWN Minimum order: 5 books



#902-SK Early Dismissal





#### CONFIDENTIAL SIGN-IN-LOG

Two-part label/form, with adhesive "confidentiality strips," tracks visits while keeping them private. After visitors sign in, peel off the adhesive strip (and dispose of it or affix it to a second sheet); the exposed label backing covers the log.

#### **CUSTOMIZABLE** –

with facility name, logo, and column headings

- 2-part strips measure 7-5/16" x 3/8"
- 2,000 strips per box
- 20 strips per sheet, 100 sheets per box
- PRODUCT #VSIL2

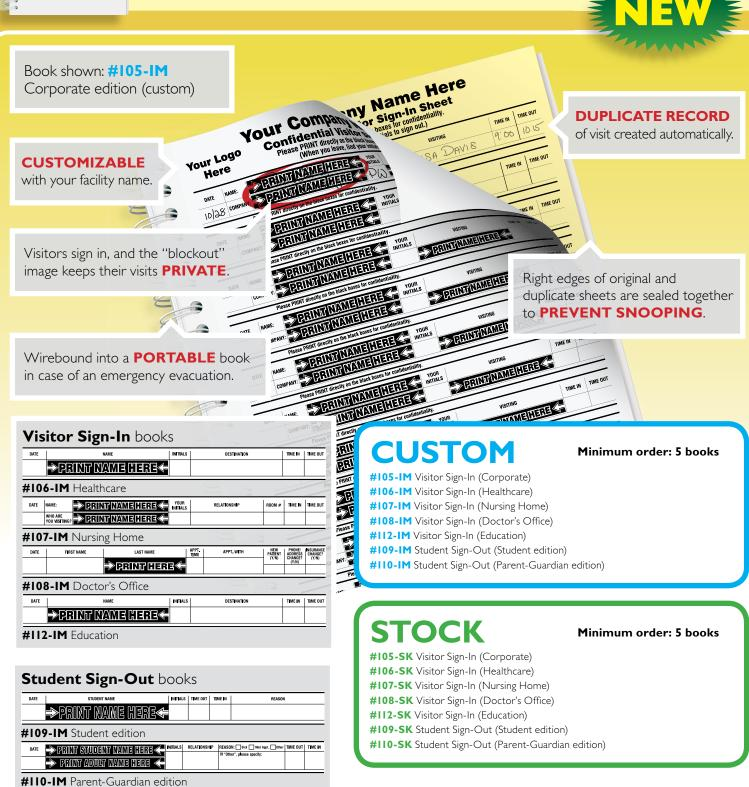
Sign in visitors confidentially – and affordably – without a badge.

	T THRESHOLD
3	
-	
- 3	
- 3	
- 3	Sign-In Book
9.0	· ·
4	
-	
C 3	Leading.
3	South No.
- 3	Start Chin
3	(M bec
200	
- 3	
-	
3	
200	

## Confidential Visitor Sign-In Book

Lets visitors sign in without having to wear a badge, while still keeping their visits private.

500 sign-in entries per 50-page book, which measures 8-1/2" x 11".



## Limit liability and protect your confidentiality.



## **EXCLUSIVE** Visitor Badge Sign-In Book with a Visitor Agreement built right in

- Provides a waiver of liability and confidentiality agreement that visitors agree to as they sign in on the badge, with a duplicate record underneath.
- Custom-printed with your specific terms, the Visitor Agreement remains in the book after the badge is removed.

Prices include your choice of these **BORDER COLORS** RF **OR BACKGROUND COLORS FLYE FLOR** white **FLGR** 

#### Acquire visitor waiver AND time of departure Visitor Agreement Option with Sign-Out badge TRADE SECRETS AGREEMENT Your Logo VISITOR Your Logo **VISITOR** Here Name: Company: Visiting Signature

#774 Company

Visitor Initials

visitors write where they're FROM

## CUSTOM

badge above printed TO ORDER; follow these steps:

- I. Pick a border or background color (included).
- 2. Decide on your **imprint** (name or logo and the text of your agreement). BLACK imprint included. **COLOR** imprint available.

Time Out:

3. What kind of badge? (Choose "VISITOR," "VENDOR," "CONTRACTOR," or anything you want.)

#### For brief agreements:

Your Logo Here

#### **Visitor Agreement Option**

on leave-behind stub



ordering info and

prices on page 16

#820F with FULL-Expiring badge ordering info and prices on page 20

YOUR LOGO HERE VISITOR

#782 with SMALL (Non-Expiring) badge ordering info and prices on page 26

(Unlike badge style #774 above left, these three "Visitor Agreement" badges have no Sign-Out option, but they come with 400 badges per book - 100 more than #774.)

## Visitor Badge Product Selection Guide

# How do you want to sign in your visitors?

# Manually or Electronically?

Do you want your solution to...



## MANUAL SOLUTIONS

Visitors sign in by hand with a pen.



## **ELECTRONIC SOLUTIONS**

Sign in visitors with a computer.

#### Confidential Visitor Sign-In Book page 33

→ PRINT NAME HERE <

Visitor Badge Sign-In Book pages 23 – 29, 34

VISITOR

ABC Business, Inc





#### **DESKTOP**

eVisitor Software Packages (see insert; badges on pages 6 – 12)



#### KIOSK

eVisitor Software Models (see insert; badges on pages 6 – 12)



to	Please PRINT directly on the black boxes for confidentials	Visitori Intrials: Time Inc. PW 9:20 am Time Out.	Time In: 9:20 am	Expires: 11/21/2019 5:52 PM	Visiting: 2nd Floor Exp: 11/21/2019 5:52 PM	
Sign In Visitors?	YES	YES	YES	YES	YES	
Keep a Confidential Record of Visitors?	YES	YES	YES	YES	YES	
Sign Out Visitors?	YES	<b>YES</b> (with optional Sign-Out stub)	<b>YES</b> (with optional Sign-Out stub)	YES	YES	
<b>Identify</b> Visitors by issuing them a <b>Badge</b> ?		YES	YES	YES	YES	
Identify Visitors by issuing them a Badge that Expires over time?			YES	YES	YES	
Print <b>Reports</b> on Visitors?				YES	YES	
<b>"Flag"</b> Visitor's record to signal special treatment for next visit?				YES	YES	
Identify Visitors by issuing them a Badge that contains their Photo?				YES	YES	
Access the <b>National Sex Offender</b> Public Database?				<b>YES</b> (optional)	<b>YES</b> (optional)	

#### **PRODUCT INDEX**

If you know your product number, you can find the page that it's on here. If you don't know it, you can still find the product you want by using our guides on pages 3, 6, 13, and 23.

Product #	Page #   Product #	Page #   Product #	Page #	Product #	Page #						
105-IM	33 705A	29 746-SUB	24	802F	18	809F	20	820F	20	VDTN4	6
105-SK	33 706-SUB	25 746-TEM	24	803	14	810	16	901-IM	32	VDTNAD4	6
106-IM	33 707-VOL	25 749	24	803F	18	810F	20	901-SK	32	VDTT3	7
106-SK	33 708-VEN	25 750	24	804	14	811F-SUB	19	902-IM	32	VDTT4	7
107-IM	33 709-STU	25 752A	29	804F	18	811F-TEM	19	902-SK	32	VIJF3-4RL	12
107-SK	33 710	26 755	26	805	15	811-SUB	15	eVS	4-5	VIJF4-4RL	12
108-IM	33 711	26 760	28	805D	22	811-TEM	15	VBRF4	- 11	VIJT3-4RL	12
108-SK	33 712	24 761	28	805F	19	813	16	VBRN4	11	VIJT4-4RL	12
109-IM	33 713	24 762	28	806	15	813F	20	VBRT3	- 11	VPCI-200	31
109-SK	33 714-STU	24 763	28	806D	22	814	16	VCASE	31	VRBT	31
110-IM	33 715	28 773	26	806F	19	814F	20	VCDBT1	30	VRBT-50	31
110-SK	33 716	28 774	34	807	14	815	17	VCRBTI	30	VSIL2	32
112-IM	33 717	29 782	26	807D	22	815F	21	VDBT	30	VTAB2	9
112-SK	33 718-CON	25   783	24	807F	18	816	17	VDOT-RL	9	VZBN4	10
701	25 735A	29 791A	29	808	14	816F	21	VDTD	9	VZBT4	10
702	27 739A	29 801	14	808D	22	819F-TEM	18	VDTF3	8		
703	25 742	26 801F	18	808F	18	819-TEM	14	VDTF4	8		
704	27 743	24   802	14	809	16	820	16	VDTN3	6		

